Connelly® Undercounter Lavatory

FEATURES

- Counter Cutout: 14" x 14"
- Square Undercounter Lavatory
- Optional CeFiONtect[™] ceramic glaze minimizes debris, mold and bacteria from sticking to porous, ceramic surfaces
- ADA compliant (with overflow to the rear)
- Vitreous china
- Mounting assembly complete with installation template and mounting screw set for wood countertops
- THU410 is required for marble/granite type counter top installation and must be purchased separately



- LT491G with CeFiONtect ceramic glaze (#01, #03, #11, #12)
- LT491 without CeFiONtect ceramic glaze (#51)

COLORS/FINISHES

#01 Cotton
 #03 Bone
 #11 Colonial White
 #12 Sedona Beige

#51 Ebony

CODES/STANDARDS

- Meets ADA guidelines and ANSI A117.1
 requirements when countertop is installed 864mm
 (34") from finished floor and lavatory is installed
 64mm (2-1/2") minimum from front edge.
- Meets and exceeds ASME A112.19.2/CSA B45.1
- Certifications: IAPMO(cUPC), State of Massachusetts, City of Los Angeles, and others









PRODUCT SPECIFICATION

The undercounter lavatory shall be made of vitreous china. Counter cutout shall be 14" in length and 14" in width. Product shall be with rear overflow and lavatory shall include mounting assembly. Lavatory shall have CeFiONtect ceramic glaze. Lavatory shall be **TOTO Model LT491**...

Connelly® Undercounter Lavatory

SPECIFICATIONS

• Waste 1-1/4" (32 mm)

Size
 Counter Cutout
 17" (433 mm) x 17" (433 mm)
 14" (356mm) x 14" (356mm)

• Basin 14 1/2" (370mm) x 14 1/2"

(370mm)

Warranty
 One Year Limited Warranty

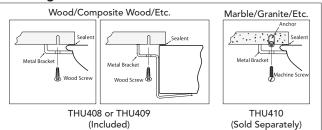
Material Vitreous china

Shipping Weight 24 lbs.

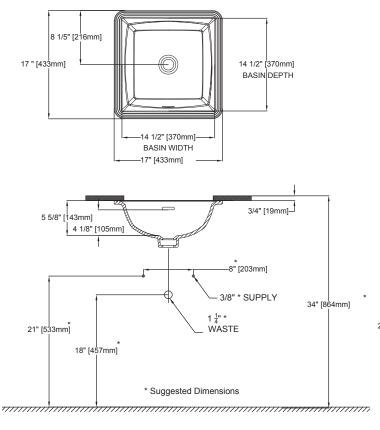
Shipping Dimensions 22-1/4"W x 18-3/4"D x 9-3/4"H

INSTALLATION NOTES

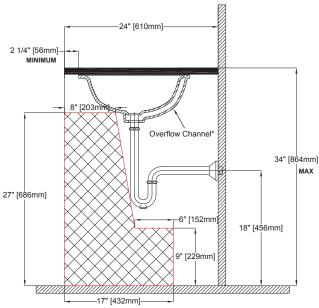
Mounting Hardware



Please note: Soireé® faucets TL960DD and TL960SD are not recommended for use with this lavatory.



ADA COMPLIANCE CHECK



*For ADA, install lavatory with overflow in the rear.