Guinevere® Deck-Mount Tub Filler Trim

FEATURES

- Lever handles
- Solid brass construction
- Accommodates 8" -16" spread
- For use with the Deck-Mount Tub Filler Valve with lever handles (TB7TR)



COLORS/FINISHES

- #CP Polished Chrome
- #RB Oil Rubbed Bronze

CODES/STANDARDS

- Meets or exceeds ASME A112.18.1/CSA B125.1
- Certifications: IAPMO(cUPC), State of Massachusetts and others
- Code Compliance: UPC, IPC, NSPC, NPC Canada, and others
- ADA compliant





PRODUCT SPECIFICATION

Deck-mount tub filler trim shall have lever handles. Product shall have a solid brass construction. Product shall accomodate 8"-16" spread. Product shall be TOTO Model TB970DD1#____ and required deck-mount tub filler valve shall be TB7TR sold separately.

Guinevere® Deck-Mount Tub Filler Trim

SPECIFICATIONS

Warranty

Lifetime Limited Warranty

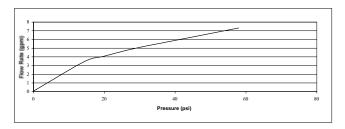
(Residential Use)

One Year (Commercial Use)

Material Brass Shipping Weight 12.0 lbs.

Shipping Dimensions 20-1/2"L x 9-3/4"W x

3-1/2"H

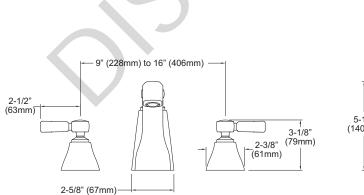


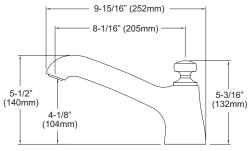
INSTALLATION NOTES

VALVE REQUIRED:

Guinevere® Deck-mount tub filler valve with lever

One Year (Oil Rubbed Bronze) handles model TB7TR sold separately.





IMPORTANT NOTE: This valve/trim can only be installed in a built-up deck. It cannot be installed on pre-finished deck or on tub rim.

TOTO_®

These dimensions and specifications are subject to change without notice