Vessel Lavatory

FEATURES

- 19-7/8"x 19-7/8"
- Vitreous china
- CEFIONTECT® ceramic glaze prevents debris and mold from sticking to ceramic surfaces, leading to fewer chemicals and less water in cleaning
- Rear overflow
- Mounting assembly complete with installation template and mounting screw set

MODELS

- LT645G Lavatory with single hole
- LT645.4G
 Lavatory with 4" faucet centers
- LT645.8G
 Lavatory with 8" faucet centers

COLORS/FINISHES

 Standard #01 Cotton #12 Sedona Beige

CODES/STANDARDS

- Meets and exceeds ASME A112.19.2/CSA B45.1
- Certifications: IAPMO(cUPC), State of Massachusetts, City of Los Angeles, and others
- Code compliance: UPC, IPC, NSPC, NPC Canada, and others
- ADA compliant
- Complies with CA Prop 65 warning requirements







PRODUCT SPECIFICATION

This vessel lavatory shall be made of vitreous china. Lavatory shall be 19-7/8"x 19-7/8". Product shall be with overflow and lavatory shall include mounting assembly. Lavatory shall have CEFIONTECT ceramic glaze. Lavatory shall be ADA compliant. Lavatory shall be TOTO Model LT645_____.

Vessel Lavatory

SPECIFICATIONS

• Waste 1-1/4" O.D.

Size 19-7/8"W x 19-7/8"D
 Basin 16-3/4"W x 13-3/16"D
 Warranty One Year Limited Warranty

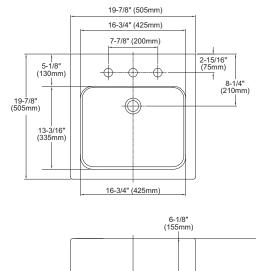
Material Vitreous chinaShipping Weight 46.55 lbs.

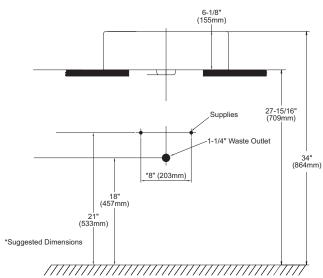
Shipping Dimensions 21-3/8"W x 21-3/8"D x

7-7/8"H

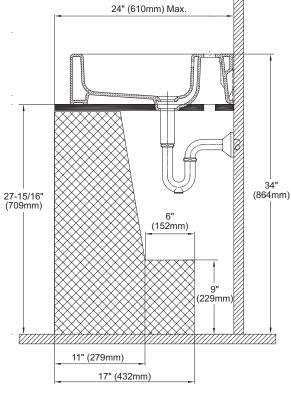
INSTALLATION NOTES

Back side of lavatory is not finished. Lavatory must be installed flush with back wall.





ADA Compliance



* Suggested Height for Countertop

