# Guinevere® Undercounter Lavatory

### **FEATURES**

- 18-11/16" x 15-3/8"
- Rimless design for undercounter installation
- CEFIONTECT® ceramic glaze minimizes waste from sticking to porous ceramic surfaces
- Concealed rear overflow
- Vitreous china
- Mounting assembly complete with installation template and mounting screw set for wood countertops
- THU410 is required for marble/granite type counter top installation and must be purchased separately





### **MODELS**

- LT973G with CEFIONTECT ceramic glaze (#01, #03, #11, #12)
- LT973 without CEFIONTECT ceramic glaze (#51)

### COLORS/FINISHES

#01 Cotton
 #03 Bone
 #11 Colonial White
 #12 Sedona Beige

#51 Ebony

## CODES/STANDARDS

- Meets ADA guidelines and ANSI A117.1
  requirements when countertop is installed 864mm
  (34") from finished floor and lavatory is installed
  64mm (2-1/2") minimum from front edge.
- Meets and exceeds ASME A112.19.2/CSA B45.1
- Certifications: IAPMO(cUPC), State of Massachusetts, City of Los Angeles, and others
- Complies with CA Prop 65 warning requirements





### PRODUCT SPECIFICATION

The undercounter lavatory shall be made of vitreous china. Lavatory basin shall be 18-11/16"in length and 15-3/8" in width. Product shall be with concealed overflow and lavatory shall include mounting assembly. Lavatory shall be TOTO Model LT973\_\_\_\_\_.

# Guinevere® Undercounter Lavatory

## **SPECIFICATIONS**

Waste 1-1/4" O.D.
Size 20-13/16"W x 18"D
Basin 18-11/16"W x 15-3/8"D
Warranty One Year Limited Warranty
Material Vitreous china

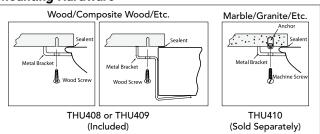
Shipping Weight 29 lbs.

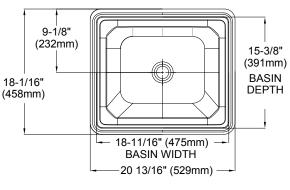
• Shipping Dimensions 25"W x 19-1/4"D

x 10-1/2"H

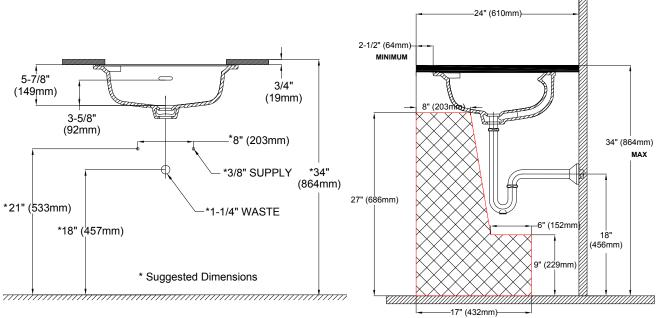
# **INSTALLATION NOTES**

### **Mounting Hardware**





### ADA COMPLIANCE CHECK





These dimensions and specifications are subject to change without notice